




Rwanda's energy balance shows that about 85% of its overall primary energy consumption is based on biomass (99% of all households use biomass for cooking),11% from petroleum products (transport, electricity generation and industrial use) and 4% from hydro sources for electricity. Energy information collection, storage, analysis and



energy and efficiency of energy service delivery to households, businesses and public institutions in Rwanda. As part of its key activities, the Project will undertake the rehabilitation of the Ntaruka Hydropower Plant (HPP), to contribute to the security of renewable energy generation in Rwanda,



As a flexible resource with mature technology, a fast response, vast energy storage potential, and high flexibility, hydropower will be an important component of future power systems dominated by new energy [6]. There have been many studies on the operation and capacity optimization of hybrid systems consisting of hydropower, wind and photovoltaic energy sources.



projects in micro hydropower plants, methane, peat and regional hydro power plants will be monitored for timely implementation to add 107.6MW to the grid. iii. Promotion of improved and clean cooking solutions to ensure that the percentage of households using traditional cooking technologies is reduced



Renewable energy here is the sum of hydropower, wind, solar, geothermal, modern biomass and wave and tidal energy. Traditional biomass ??? the burning of charcoal, crop waste, and other organic matter ??? is not included. This can be an important energy source in lower-income settings. Rwanda: Energy intensity: how much energy does it use





Rwanda's government is investing significant investment in electrical energy production to improve electricity access where a strategic plan since 2015 has set to produce a minimum of 512 MW in



In May 2022, the Rwanda government launched construction of 43.5 MW Hydropower Plant (HPP) Nyabarongo-2 to be located on the border between the country's southern and northern ???



The Bath County Pumped Storage Station has a maximum generation capacity of more than 3 gigawatts (GW) and total storage capacity of 24 gigawatt-hours (GWh), the equivalent to the total, yearly electricity use of about 6000 homes.. Construction began in March 1977 and upon completion in December 1985, the power station had a generating capacity of ???



In the last 10 years, Rwanda's hydropower industry has advanced significantly. About 238.36 MW of the total installed capacity (Rwanda Energy Group, 2022) or 50.5%, is made up of hydropower. There are 11 remote grid-connected micro-hydropower stations and 37 grid- 140 connected hydropower plants having a combined installed capacity of 119.44 MW.






Small Hydropower. Although definitions vary, DOE defines small hydropower plants as projects that generate between 100 kilowatts and 10 MW. Micro Hydropower. A micro hydropower plant has a capacity of up to 100 kilowatts. A small or micro hydroelectric power system can produce enough electricity for a single home, farm, ranch, or village.





The country's current electrification rate is estimated to be 59.7%, and hydropower remains Rwanda's primary source of energy (with over 43.8% of its total energy supplies) despite advances in



New capacity that is scheduled to be added by 2024 includes 116 MW of new hydropower from Rwanda's share in the tri-national 147 MW Ruzizi III and 80 MW Rusumo Falls projects, and 40 MW of mini- and micro-hydro projects, as well as the 56 MW Kivu56 methane gas-fired project and 80 MW Hakan Quantum peat-to-power projects.



Karama-Plateau station on September, 1980. Thermal constraints are more considerable there than in the remaining part of the Country. Rainfall is also less abundant in that region with around 700-970 mm/year [2]. Hydropower dominates Rwanda's renewable energy generation. Since 1959, hydropower generation has



Hydro Power in Rwanda. Over the last decade, Rwanda's hydropower sector showed a tremendous progress. Overall installed capacity of power is about 390.04MW, hydropower contributing 39.6% of it. This was achieved by involving private investors in the energy sector; Independent Power Producers (IPPs).



Among its targets, the project will also generate a total of 134MW, including 43.5MW from Nyabarongo II Hydropower plant, 40MW from Butamwa pump storage power plant, 40MW from Juru pump storage power plant in Bugesera and the 10.5MW of Lake Sake Outlet Hydropower plant in Ngoma District. Have you read?







Rwanda officials are hoping a recently completed 2.2-MW Runkarara 2 small hydropower station will help improve the lives of residents in the country's rural Nyamagabe district. Work on the US\$13.12 million dollar plant began in 2011, with funding provided by the Rwanda government, Belgian Technical Cooperation and European Union.





Pumped storage hydropower, also known as "Pumped hydroelectric storage", is a modified version of hydropower that has surprisingly been around for almost a century now. As one of the most efficient and commonly used technologies with a consistent and reliable track record, hydropower is well established as the most desirable means of producing electricity.



South and Western Provinces. According to the Hydro power Atlas, prepared in 2007, Rwanda has 333 known hydropower locations with a potential ranging from 50 kW and several megawatt (DPEA, 2009) (AfDBG, 2013); and 69 sites of Micro and Pico hydro power plants with 15 MW estimated capac-ity (Nyamvumba & Gakuba, 2014). The power stations, are





Mukungwa power stations located in Rwanda's Northern Province. Together, these two stations supplied 90 percent of Rwanda's domestic hydroelectric capacity (CITT, 2006). Ntaruka was the country's first hydropower station, built by Belgium in 1959, and has an installed capacity of 11.25 MW. Mukungwa was built in 1982 and has





The 12th and final turbine unit of a pumped hydro energy storage (PHES) plant in Hebei, China, has been put into full operation, making it the largest operational system in the world. The viability of many hydroelectric power stations, including pumped hydro energy storage (PHES), in Tasmania, Australia, may "come into question" in the







OverviewMarket Potential And Opportunities Entry Procedures & Due diligences (Licenses & Permits)Investment Incentives & Environment Impact Assessment Status of energy generation The current energy generation (2017) is at 210.9 MW installed capacity. Grid-connected generation capacity tripled since 2010. Power Generation mix is currently diversified as follow: ???





RWE Renewables UK Swindon is the owner of Dolgarrog Hydro Power Station ??? Battery Energy Storage System. Additional information The hydro station in Dolgarrog was built in the early 1920s to provide electricity for the aluminium factory which stood on the site now occupied by Surf Snowdonia.





Work on Rwanda's 28-MW Nyabarongo hydropower plant is nearing completion, HydroWorld has learned. Rwanda's Minister for Infrastructure, Silas Lwakabamba, said the project is expected to be finished by the end of this year ???





Upon completion, the Nyabarongo II hydropower plant will include three 14.5MW units built by Sinohydro, a Chinese state-owned hydropower engineering and construction company, and will be operational between September 2025 and January 2026. Reported earlier. April 2019. Nyaborongo II Hydropower in Rwanda set to be constructed

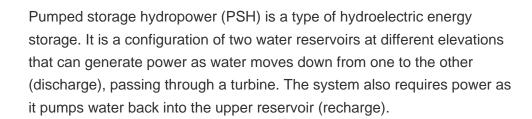




Power generated by the Republic of Rwanda's 28-MW Nyabarongo hydropower plant, a US\$110 million run-of-river scheme on the River Mwogo commissioned in November 2014, is expected to reduce the government?????s monthly expenditures for diesel fuel from approximately US\$12.9 million to US\$7.4 million, according to Rwandan Infrastructure ???









Data Analysis: The digitalisation of hydropower stations allows for advanced grid-supporting services. Who knew data could add a whopping 42 TWh to hydropower's output? Assessment of pumped hydropower energy storage potential along rivers and shorelines, Renewable and Sustainable Energy Reviews, Volume 165, 2022, 112027, ISSN 1364-0321,